Carpet Tile | LVT | nora® Rubber Flooring







de-sign /də'zīn/

a discipline of study and practice focused on the interaction between a person — a 'user'— and the man-made environment, taking into account aesthetic, functional, contextual, cultural, and societal considerations.

— The International Council of Design





What is design? The definition seems straightforward enough. So maybe the question is instead: what can design be?

At Interface, we design our products to be more than just a pretty face. Inside every colour, pattern, texture, and detail is a whole lot of innovation, visionary thinking, and pioneering sustainability. As interiors continue to evolve, as trends cycle faster, and as how we collaborate changes, our spaces must be designed to do more, mean more, for more.

Take a look at the trends shaping commercial spaces as we explore what good design can be. After all, we know beauty runs deep.





TEXTURE

Texture is a timeless way to create an inviting atmosphere and add variety to commercial spaces.







NEUTRALS

Neutrals play an important role in grounding a room while elevating its sophistication



© Elmar Witt/Mirko Muller

MARBLE

From bold focal points to subtle grain finishes, marble has been and continues to be a mainstay.

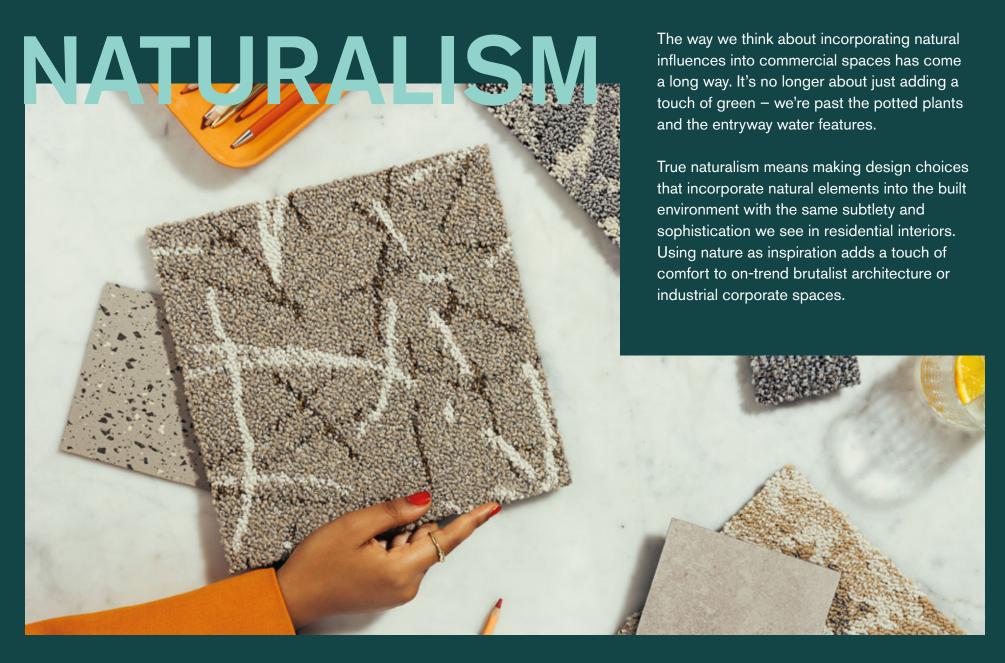


ACCENTS

Essential doesn't have to mean boring. Create a whole new look by juxtaposing classic hues and textures with unexpected design accents.







FIND YOUR 'ZEN'

Find your 'zen' by contrasting harsher features with soft textures and tones.

Woodgrain and travertine stone looks bring patterns found in the outdoors into interior spaces.

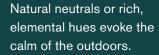






BRING THE OUTDOORS IN

Curved shapes create an organic feel when juxtaposed with sharp angles.

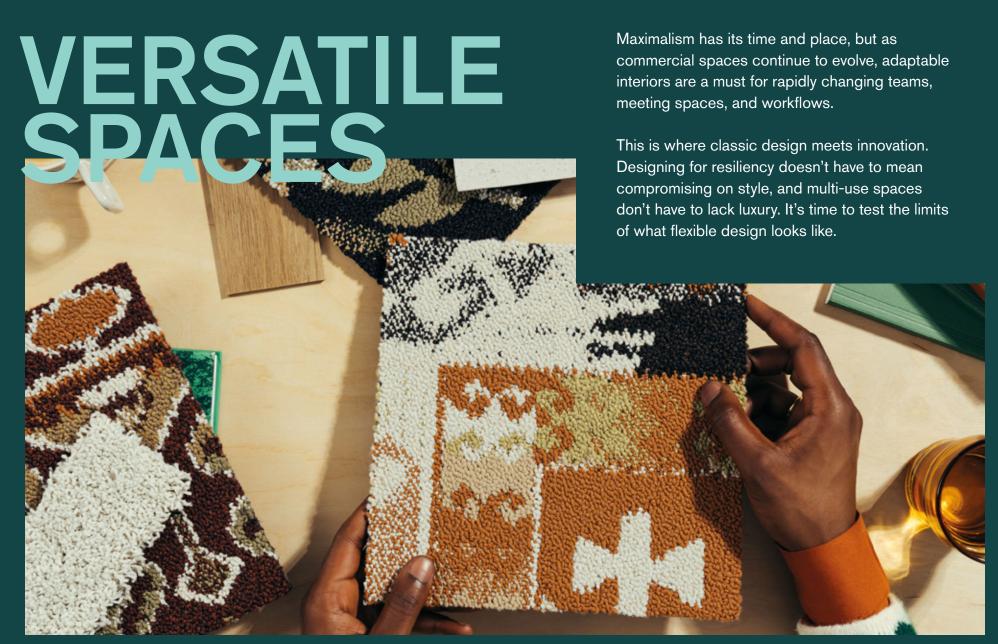














PATTERNS

Use patterns to refresh and accent monotone interiors.







CONTRAST

Contrasting textures or colours break up work areas by delineating space.



LUXURY

A little luxury goes a long way - the right accents and finishes invite collaboration and make the office feel like home.





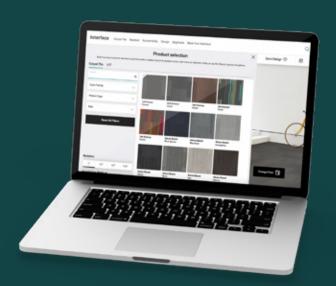
CUSTOMISING COMMERICAL DESIGN

One size certainly no longer fits all. The rise of AI and the continued power of social media makes design inspiration more available than ever before, and commercial spaces are embracing both customisation and DIY tools during the planning process.



SELF-SERVICE TECH

Software like the Interface Floor Design Tool, the nora Room Designer, and other online visualisers let users mix, match, and reimagine a custom space – whenever and wherever it's most convenient for them. DIY is also reaching greener frontiers with tools like the Embodied Carbon in Construction Calculator (EC3), which makes it easy for specifiers to benchmark and assess the embodied carbon of various materials.







CONSULT WITH THE PROS

Want to take your visualisation and carbon evaluation a step further? The Interface Design Studio (IDS) merges technology with a team of dedicated flooring design experts that can offer support for everything from flooring selection to installation, all as a value-added service. They can even develop space-specific floor plans or create custom colours and products to help turn your ideas into reality.

Recently, IDS introduced new software that allows them to include the carbon footprint metrics for each flooring design right on the project floor plan and compare them to industry averages. This lets designers immediately understand how flooring contributes to their project's overall carbon footprint.



Interface®

Carpet Tile | LVT | nora® Rubber Flooring



If you're looking for additional design inspiration and trend content, please visit our <u>website</u> or find us on social media.



